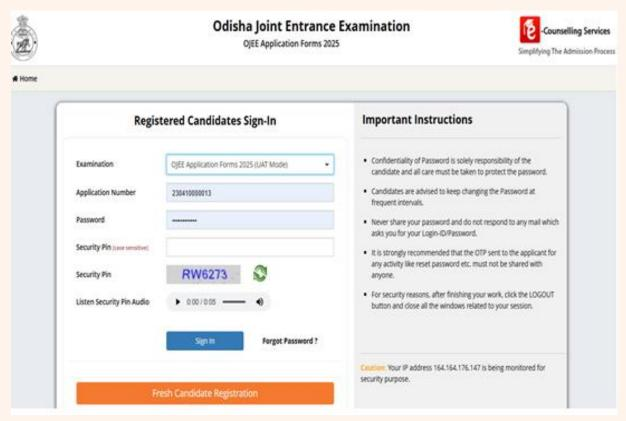
INSTRUCTIONS FOR FILLING UP THE APPLICATION FORM FOR OJEE-2025

Candidates interested to appear in OJEE – 2025 have to apply ONLINE ONLY. Before filling up the application form, the candidate should have, in ready-to-use form, scanned images of his/her **coloured photograph and full signature** of appropriate size as mentioned below at para "Item-wise Instruction". These scanned images are to be uploaded during the submission of Application Form.

Method of Submission of Application Form:

- The candidate has to read carefully, the "Information Brochure" and "Instructions to fill the online Application Form for OJEE-2025".
- First of all, the candidate is to visit OJEE website (www.ojee.nic.in) and then go to the registration page by clicking on "Fresh Candidate Registration".



Here, candidates should provide all the authentic details while filling up the online form. On submission of details, a **Registration Number** shall be generated with creation of password. During subsequent visits to the website, a candidate can login to the registration page by entering application number and created password. There are several sections in the complete process of application submission. In each section, specific data need to be provided by the candidate. Different sections are:

Application form

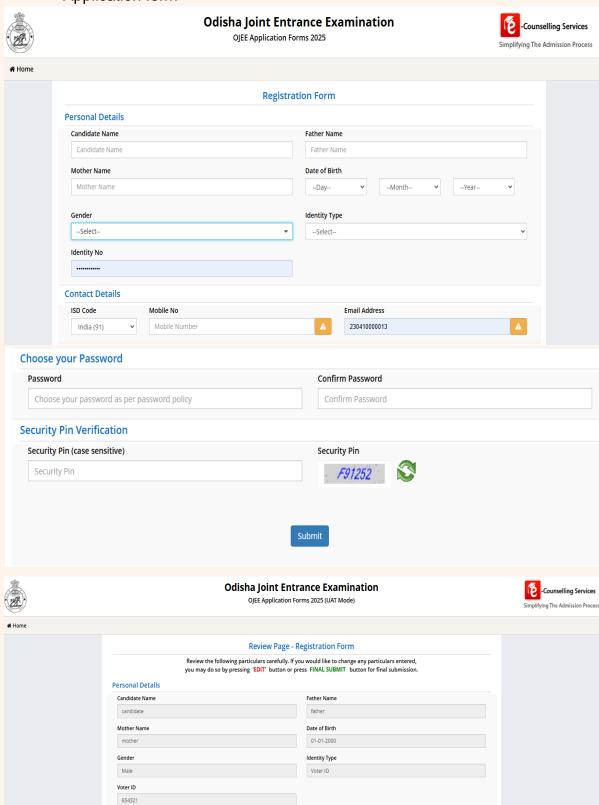
Contact Details

Mobile No

9040261540

Account Details

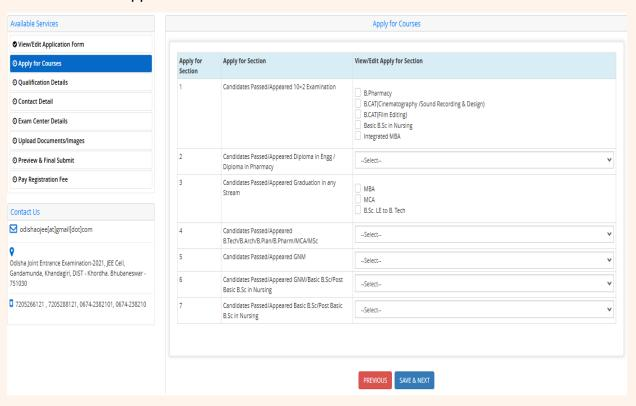
Your Password



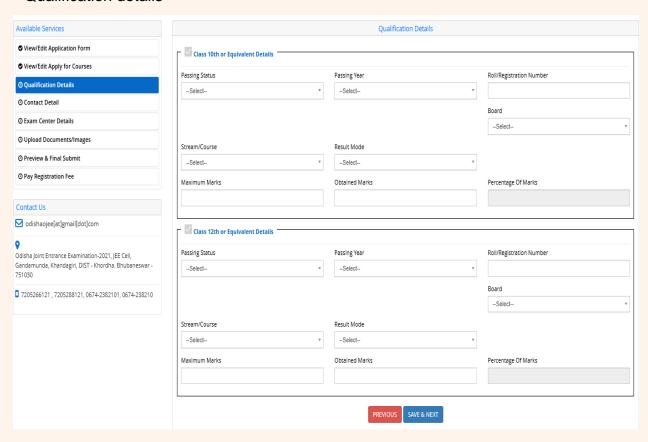
Email Address

(Not shown due to security reasons)

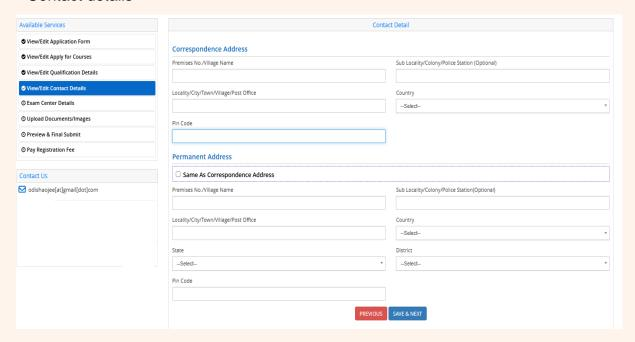
■ Courses to be applied for



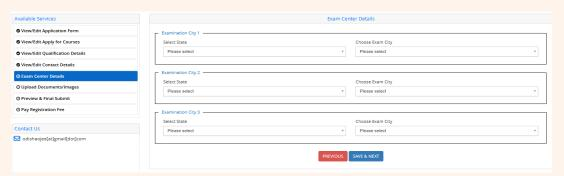
Qualification details



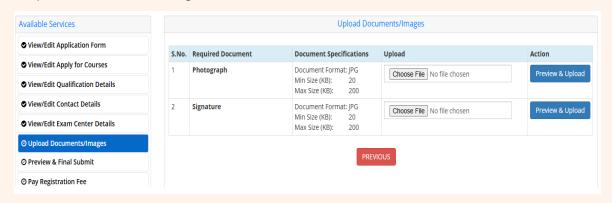
Contact details



Exam centre details



Upload Document/Images



Preview and final submit

wailable Services	Preview & Final Submit				
♥ View/Edit Application Form	Application Form				
View/Edit Apply for Courses	Application Number	2512301000019	Candidate Name	CANDIDATE	
View/Edit Qualification Details	Father Name	-ATHER	Mother Name	MOTHER	-agi-kad
View/Edit Contact Details	Gender	Male	Date of Birth	C1 C1-2000	
View/Edit Exam Center Details	Nationality	Indian	Domicile	Odisha	
	Category	General			100
View/Edit Uploaded Documents/Images	Sub Category List				
Preview & Final Submit	Person with Disability		Aty.		
D Pay Registration Fee	Ex-Servicemen MC				
	Green Card [Odisha]		No		
ontact Us	Other Information	1			
dishaojee[at]gmail[dot]com	Annual Family Income				
	,				
	Qualification Deta	IIS			

Class 10th or Equivalent Details			
Passing Status	Passed		
Passing Year	2022		
Roll/Registration Number	123465		
Board	CENTRAL BOARD OF SECONDARY EDUCATION		
Stream/Course	10th or Emivalent		
Result Mode	Fercentage		
Maximum Marks	100		
Obtained Marks	80		
Percentage Of Marks	80		

Passing Status	Appearing
assing Year	202S
coll/Registration Number	125456
oard	CENTRAL BOARD OF SECONDARY EDUCATION
tream/Course	10+2 Science or Equivalent
esult Mode	
laximum Marks	
Obtained Marks	
Percentage Of Marks	

Apply for Courses

- Apply For Details			
Sr.No.	Description		
1	Basic P.Sr. in Nursing		

Exam Center List

- Exam Center List		
Exam Center Choice No.	State Name	Exam City
1	Odisha	Angul
2	West Bengal	Kolkata
3	Silver	Patna

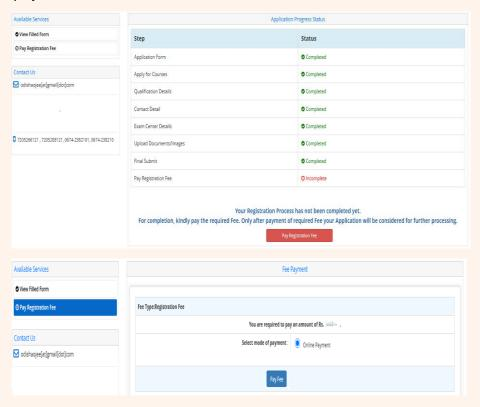
Contact Detail

Premises No./Village Name	bhar	
Sub Locality/Colony/Police Station(Optional)	bbsr	
Locality/City/Town/Village/Post Office	bbsr	
Country	india	
State	Andemen And Nicober Islands	
District	NICOBAR	
Pin Code	123456	
Mobile Number	9040261540	
Email Id	abcd@gmail.com	

Permanent Address	
Premises No./Village Name	bhsr
Sub Locality/Colony/Police Station(Optional)	bbsr
Locality/City/Town/Village/Post Office	bber
Country	India
State	Andamen And Nicober Islands
District	MCOBAR
Pin Code	190456



Registration fees payment



- All the above sections must be completed successfully, so that the application will be considered for the generation of admit card and the candidate can appear the entrance exam. (Incomplete applications will not be considered and such candidates will not be allowed to appear the entrance exam).
- While selecting the course, a candidate may opt for either single or multiple courses as per his/her qualifying exam and interest.
- Examination fees will be decided depending on the number of courses for which the candidate is applying. For a single course, examination fees is Rs.1000/- and for subsequent addition of each course, Rs.500/- per course will be applicable.

(a) Online application process follows the following steps as shown in figure below.



- (b) Registration involves filling-up personal and contact information. Carefully fill this part, as this is a one-time activity and you will not get second chance to rectify it, once it is submitted and application number is generated. In this step, you have to provide password. Password is case-sensitive and you must follow password rule. Password rule will be displayed once you place mouse in password field. Review filled-in data before pressing "Final Submit".
- (c) Once registration is complete, you will be redirected to next step which is "Application Form". 12-digit Application number will be displayed on the screen. Note down the application number for all future requirements.

Application Fee payment is the final step of the application process. The candidate has to pay as per the number of courses applied.

The application fee can be remitted through online payment gateways via Debit/ Credit Card (VISA / MASTER / Maestro cards/ Net banking). The candidate has to follow the relevant instructions and submit the fee through any one of the payment gateways (SBI / Billdesk / HDFC).

- (d) After successful submission of fee, the candidate can take print out of **Confirmation Page**.
- Please note that the applicant's name, parents' name(s), and date of birth should exactly be the same as mentioned in the High School (10th class) examination certificate. Any deviations, whenever discovered, may lead to cancellation of the applicant's candidature.
- The candidate's application form must be complete in all aspects before on-line submission. Incomplete application will summarily be rejected without any notice.

- Options like course, place of centre filled by the candidate in the application form cannot be changed at a later stage under any circumstances. During any exigency exam center may be allotted to any nearest place other than the places filled by the candidates.
- While selecting the course of examination, candidates have to take care of their eligibility depending on the requisite qualifying exam passed or appearing. In no case the course of examination can be changed, once the application submitted successfully. (Candidates must go through the information brochure for qualifying exam details).
- Candidates are allowed to submit only one application form. Multiple applications for a particular stream or in multiple streams by a candidate are liable to be rejected.

ITEM – WISE INSTRUCTI	ONS FOR FILLING UP THE APPLICATION FORM	
Name of the Candidate	Candidate should enter his/her name, as given in	
	High School Certificate of Board/University	
Date of Birth	Select the date, month and year correctly.	
Gender	Select Male or Female or Transgender	
Father's Name	The candidate should enter his/her father's name.	
Mother's Name	The candidate should enter his/her mother's name.	
Nationality	Indian	
Domicile	Select among the options,	
	1.Odisha	
	2770411044	
	2.ZZ-Outside State	
	3.NRI-Non Resident Indian	
	(Refer section – 4 of Information Brochure for details)	
Birth Category	Select the correct one you belong to, General, SC or	
	ST	
Sub category	Select if you are Green card (GC), Ex – Serviceman	
	(ES), or both or Not applicable	
Person with Disability or	Yes / No	
Physically Challenged		
Income Category	To select the range of Parent Annual income	
Annual family Income	Select if your parents' annual income is above or	
	below eight lakhs	
Details of Applied Course		
Applying for the Course	Courses are mentioned in groups as per the	
	qualifying examination. For details, refer Table-1 of	
	the information brochure.	
Question paper you want	This is mainly required for candidates applying for M.	

to appear in entrence test	Took course and depends on the guestion thou want	
to appear in entrance test	Tech. course and depends on the question they want	
	to appear for doing M. Tech. based on their B. Tech. degree. (Refer Table-8 of Information Brochure)	
Choice of Examination		
	Select your preferences 1 st , 2 nd and 3 rd . (Refer Table-6	
Center	of Information Brochure)	
10 th or equivalent	Candidate should enter 10 th grade examination details	
qualification details	only.	
Qualifying examination	The candidate should enter the appropriate	
passed or appeared	qualifying examination, he / she has passed or is	
	appearing in 2025.	
Year of passing/ appearing	Mention the year in which you have passed/	
	completed the course. For the candidates who are	
	appearing, it is 2025.	
Course or Stream	Qualifying examination	
Board/University of	(i) 10+2/ Equivalent	
Qualifying Examination	(ii) Diploma/Equivalent as approved by	
	UGC/AICTE/SCTE&VT	
	(iii)+3 Science/Bachelor Degree/Equivalent as	
	approved by UGC / AICTE.	
	(iv)B.Tech/ B.Arch/ B.Pharm/ Equivalent as approved	
	by UGC / AICTE.	
Percentage of Marks in	In this box, the candidate has to fill in the actual	
Qualifying Examination	percentage of aggregate marks obtained in the	
	qualifying examination, if the results are available in	
	any other format, he/she has to convert and fill as in	
	percentage. The candidate should enter only the	
	integer part of the percentage of marks and ignore the	
	decimal point. For example, 76.15, 76.56 or 76.99	
	should be taken as 76 only.	
Roll number in qualifying	Write the Roll number in Qualifying examination.	
examination		
Institute Name and	Write the Institute Name and Address	
Address		
Address for	Please write the complete and correct address	
communication	including PIN code in appropriate boxes.	
E-mail	The candidate must give his/her active e-mail address	
	where all the correspondences can be made.	
Mobile phone Number	The candidate should mention his/her mobile number	
(Without 0 & +91)	in the space provided, on which he/she can be	
	contacted or a message can be sent to him/her. One-	
	time password (OTP) will be sent as and when	
	required in this given number.	
Photograph		
<u> </u>		

Photograph

The photograph should be without cap or goggles. Spectacles are allowed. Polaroid photos are not acceptable. Candidates with unclear photograph are liable to be rejected.

Applications not complying with these instructions or with photographs unclear liable rejected. to be Candidates may please note that if it is found that photograph uploaded fabricated i.e. de-shaped or seems to be hand-made or computer made, the form of the candidate will be rejected and the same would be considered as using unfair practices and the candidate would accordingly be dealt with under the rules of unfair means.

It is expected that the candidate will have the same appearance at the time of examination and counselling as in the UPLOADED photograph. The photographs must be taken on or after 01.01.2025 indicating clearly the name of candidate as shown below.



Full Signature (Black / Blue ballpoint pen only):

Scanned signature has to be uploaded.

Criteria for Uploading of Images				
File	Format	File Size	Dimension	
Photogr	JPG format	20KB to 200KB	3.5cm x 4.5cm	
aph of				
Candida				
te				
Signatur	JPG format	20KB to 200KB	3.5cm x 1.5cm	
e of				
Candida				
te				
Declaratio	Declaration by the The candidate must submit a declaration to the eff			
Candidate	Candidate that the filled-in entries in the online applic		in the online application	
process of OJEE-2025 are true to his/		re true to his/her knowledge		
		and belief.		
Payment of Registration		Rs1000/- for one course and additional Rs500/- for		
Fees	Fees additional course to be paid through online.		id through online.	

^{*}File name of photograph/Signature to be uploaded should not contain any numeric value or special characters.

Note:

- 1. Facility of submission of application form, payment of fee and printing of the computer generated Confirmation Page would be <u>ceased at 11.59 PM on the last day of online-application form fill-up</u>. Hence, candidates are required to complete the process within the prescribed duration.
- 2. Confidentiality of Password is solely the responsibility of the candidate and all care must be taken to protect the password. Never share your password and do not respond to any mail or message which asks for your log-in ID/Password. Candidates are advised to keep changing the Password at frequent intervals.
- 3. For security reasons, after finishing your work, kindly click the LOGOUT button and close all the windows related to your session.